

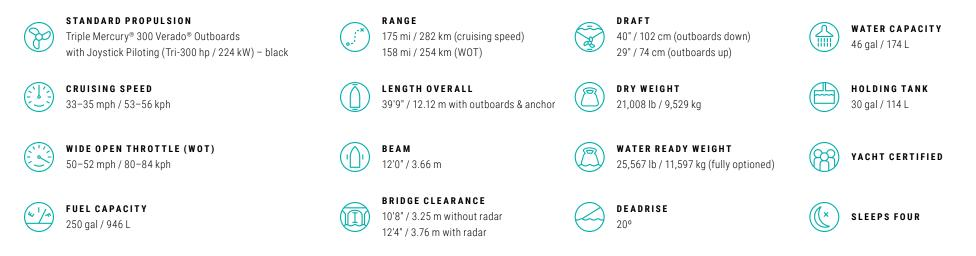
### LIVE THE LEGACY

The Sundancer® 370 Outboard is the embodiment of elegance, athleticism and sophistication. Conversation flows naturally in multiple spaces throughout the boat, expertly crafted for comfort. Perfect for day trips or weekend stays, the stylish and expansive cabin is luxuriously appointed. In addition, the Sundancer 370 Outboard presents a multitude of next-generation technologies and upscale amenities that deliver an exceptional on-water experience. It's also available in a coupe model offering a hardtop with a full windshield and electrically actuated windows.





### STANDARD SPECIFICATIONS





1) Speed determined by GPS. Fuel consumption based on total usage by engines. MPG computed from MPH and GPH. Range based on 90% of total fuel capacity.

2) The performance data shown is valid only for the specific boat tested and the conditions that existed when the test was performed. Many factors may affect performance, including but not limited to, installation of certain options; vessel loading and trim; weather and sea conditions; and engine, propeller, and hull bottom conditions. Sea Ray makes no performance guarantees.

### AT A GLANCE



**B** 

### FIBERGLASS HARDTOP

The fiberglass hardtop offers protection from the elements while letting in breezes. It's also available with an optional opening panoramic skylight.

### PORT-SIDE WALKTHROUGH

A gas-assisted door makes transitioning from the cockpit to the bow effortless.

### C VERSATILE BOW

The bow features C-shaped seating with foldable armrests. Add an optional teak table to convert it to a dining space or an optional filler cushion to create a sun lounge.



Ample storage is located throughout the boat, including a compartment for the windlass, anchor chain and rope.

#### E CABIN WINDOWS

Hull-side windows filter natural light into the cabin below. The cabin sleeps four and is beautifully furnished for an oasis-like retreat on the waves.

C

Α

E

B



acces of

D

### AT A GLANCE



### INNOVATIVE TECHNOLOGY

Personalize your boat with a variety of electronics upgrades including an optional Simrad® HAL024 radar and optional SiriusXM® Marine Weather satellite receiver and antenna.

#### B DUAL DIGITAL DASH™

The helm is equipped with a Digital

Dash<sup>™</sup> for confident command offering dual 16" Simrad<sup>®</sup> NSO evo3 touchscreen displays with Active Trim control & monitoring.

### С

(D)

### MADE FOR ENTERTAINING

With plenty of seating, the cockpit features a wet bar and teak port table. Options include a Kenyon grill, refrigerator and teak starboard table.

#### THREE-POSITION TRANSOM SEAT

The convertible transom seat easily transitions from a hard-back surface to an aft-facing seat. Add an optional filler cushion to create an expansive sunpad.

### E FUSION® AUDIO

Enjoy your favorite music out on the water with premium sound from the Fusion® Apollo RA770 audio system or optional upgraded Fusion® Premier audio system.

#### F POWERFUL OUTBOARD ENGINES

The boat is propelled by standard triple Mercury® 300 Verado® outboard engines with Joystick Piloting and optional Dynamic Running Surface™.

0. 1 m. W. 1

( e



# LEGACY + LEGENDARY PROPULSION

### TWIN MERCURY® 600 VERADO® 7.6L V12 OUTBOARD ENGINES ENGINEERED FOR EXCELLENCE

Experience the freedom to explore beyond the horizon with the unwavering strength and extraordinary range of twin 7.6L V12 600hp Verado outboard engines. The latest advancement in legendary propulsion from Mercury, the engines are available as an optional upgrade to the Sundancer® 370 Outboard. They feature an independently steerable gearcase and contra-rotating propellers to enhance handling and deliver seamless control. With the ability to operate for up to 200 hours between regular service, maintenance is minimized. Combined with Mercury's sophisticated Next Gen Digital Throttle & Shift (DTS) system, and unmatched sound-dampening technology, the 600hp Verado engines impress at every speed.

### 600HP

V12 7.6L

power

performance

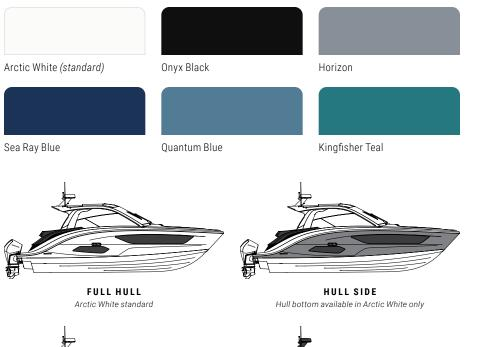
displacement





### COLORS & MATERIALS

### EXTERIOR COLOR SCHEMES



**BOOT STRIPE** Optional



BLACK PAINTED HARDTOP Optional

#### VINYL UPHOLSTERY COLORS





Dune Tan base with brown accents



Stone Gray base with dark gray accents

#### CANVAS

Ivory (standard)

White base with brown accents





Sunbrella® Black

Corian® White Onyx

SeaDek<sup>®</sup> – Dune

WET BAR

### **BOW & COCKPIT FLOORING**



SeaDek<sup>®</sup> – Moonrock





Infinity woven vinyl - Brown

Infinity woven vinyl - Gray

### SWIM PLATFORM FLOORING



SeaDek<sup>®</sup> – Dune





SeaDek<sup>®</sup> – Moonrock



#### DRIFTWOOD PACKAGE

Standard



GALLEY COUNTERTOP

CABIN ACCENT FABRIC

Corian<sup>®</sup> Bisque

**R-Bond Linen** 

### ARBOR PACKAGE

Upgrade





GALLEY CABINETS Driftwood



Seaside Pebble



ACCENT PILLOWS Metro Vanilla



HEAD FLOORING Limestone tile



SHOWER FLOORING


HEAD BACKSPLASH Oyster Greige



CABIN FLOORING Titan Greige



CABIN SEATING R-Bond Linen



SHOWER BENCH Arctic White fiberglass



#### HEAD COUNTERTOP Corian<sup>®</sup> Bisque



GALLEY CABINETS Arbor

CABIN ACCENT VINYL

Ultraleather® Beacon

ACCENT PILLOWS

HEAD FLOORING

Bluetooth Charcoal tile

Coastal Sunset



GALLEY COUNTERTOP Corian® White Onyx

CABIN FLOORING Nordic Maple

CABIN SEATING


Vista Metallic



CABIN ACCENT FABRIC Chilewich Bamboo Smoke



**DUVET & PILLOWS** Maldives Silver



HEAD BACKSPLASH Bati Orient Black tile



HEAD COUNTERTOP



Individual package features cannot be substituted.



# STANDARD FEATURES

### BOW & COCKPIT

- Cup holders, stainless steel (17)
- Floor liner, fiberglass (self-bailing)
- Lighting, LED (courtesy)
- Outlets, 12V accessory (helm & transom) 2
- Outlets, 120V GFCI
- Outlets, USB (11)
- Table, teak (port cockpit)

#### DOORS

- Bow walk-through door, gas-assisted
- Cabin entry door, sliding lockable
- Day hatch for bilge access, gas-assisted
- Transom door, acrylic with stainless steel frame
   & hardware

#### SEATING

- Aft L-shaped bench seating with storage below
- Bow seating, C-shaped with foldable armrests
- Cockpit social area with opposing seating & storage
- Helm bench seat with slider & flip-up bolster
- · Port companion bench seat with flip-up bolster
- Sunpad (converts from transom wall with convertible backrest)

#### STORAGE

- Bow storage (under forward seating)
- Side panel tubs with teak inlays, cup holders, USB chargers & speakers (bow & cockpit)

2023 sundancer 370 outboard

#### WET BAR

- Countertop, solid surface
- Handrail, stainless steel
- Outlet, 120V GFCI
- Sink, stainless steel with hot & cold faucet
- Trash receptacle, pull-out

### HULL & DECK

- Cleats, stainless steel through-bolted (10") 8
- Curtains (aft & side) with tonneau cover & canvas storage bag
- Deck fill plates, stainless steel
- Eyes, stainless steel (bow & stern)
- Handrails, stainless steel
- Hardtop, fiberglass
- Hull windows, acrylic
- Light, foldable (stern)
- Lights, navigation (stainless steel) integrated into deck
- Rub rail, PVC with stainless steel insert
- Sea Ray badge, illuminated (hull)
- Swim platform, integral with deck-mounted stainless steel four-step swim ladder, fiberglass lid & grab handle
- Thru-hull fittings, stainless steel
- Windlass with rope, chain & galvanized anchor
- Windshield, tempered tinted curved glass with single forward pane
- Windshield washer system
- Windshield wiper (starboard)

#### STORAGE

- Anchor storage
- Storage for dock lines, fenders & gear (transom wall)

- CABIN
- Interior materials: Driftwood Package
- Lighting, LED (courtesy & accent)
- Steps with aluminum frame & teak treads (cabin entry)

#### GALLEY

- Countertop, solid surface
- Microwave
- Outlet, 120V GFCI
- Refrigerator, dual-voltage
- Sink, stainless steel with faucet
- Storage cabinets, upper
- Trash receptacle, pull-out

#### HEAD

- Door, lockable
- Exhaust vent, 12V
- Flooring, tile
- Full fiberglass enclosure
- Medicine cabinet with mirrored doors
- Outlet, 120V GFCI
- Shower with acrylic door, teak bench & teak floor
- Sink, vessel with single-lever faucet
- Toilet paper holder
- Towel holder
- VacuFlush® head with holding tank
- · Vanity with solid surface countertop & storage
- Window, ventilation

### MID-BERTH

- Carbon monoxide monitor
- Outlet, 12V accessory
- Outlet, 120V GFCI
- Outlets, USB (2)
- Pillows, accent
- Seating, U-shaped (converts into 82" x 52" sleeper for 2 with bedding)
- Storage cabinets & lockers with shelves

#### SALON / V-BERTH

- Carbon monoxide monitor
- Locker, hanging
- Outlet, 12V accessory
- Outlet, 120V GFCI
- Outlets, USB (2)
- Pillows, accent
- Seating, L-shaped (backrest converts into 88" x 72" sleeper for 2 with bedding)
- Shades, pleated (hull windows)
- TV, smart 32"

### TECHNICAL

#### ELECTRICAL

- Battery charger, onboard 12V
- Electrical system, 120V 60Hz

Generator, gas (7.5 kW)

Main distribution hub. DC

· Remote battery switches

FUSION® AUDIO SYSTEM

Apollo<sup>™</sup> RA770 AM/FM stereo (helm)

Digital Signal Processing (DSP)

XS Series speakers (6.5") – 3 pairs

SRX400 remote unit (cabin)

• Main distribution panel, AC/DC with voltage &

Shorepower, 120V 60A with converter & 50' cord

Apollo<sup>™</sup> Series amplifier, 4-channel (1200W)

• Wi-Fi audio streaming with Apple AirPlay<sup>®</sup> 2

· Isolator, galvanic

current meters

Bluetooth<sup>™</sup>

• Fuse block

#### HELM

- Alarm, high water
- Digital Dash™, dual (16")
  - Active Trim control & monitoring
  - Chartplotter with preloaded charts
     (North America only)
  - CZone® digital switching
  - Mercury Marine® VesselView® Link
  - Micro SD card readers for updating charts (2)
  - OP50 remote control for displays
  - Simrad<sup>®</sup> NSO evo3 (16") touchscreen displays (2)
  - Transducer with depth, water temperature & fishfinder
- Horn, stainless steel
- Mercury Marine<sup>®</sup> Joystick Piloting for Outboards
- Mercury Marine<sup>®</sup> SmartCraft<sup>®</sup> Digital Throttle & Shift (DTS)
  - Active Trim speed-based automatic engine trim system with integrated GPS
- Engine start / stop
- Mercury Marine® VesselView® Mobile
- Parallel start system
- Simrad® RS100 VHF radio
- Steering, power-assisted with Isotta Pachu tilt wheel
- Switch panel with illuminated weatherproof stainless steel switches
- Tilt & trim, power

### MECHANICAL

#### AIR CONDITIONING & HEATING

 A/C & heating (cockpit: 16,000 BTU; cabin: 12,000 BTU)

#### BILGE

- Bilge lighting, 12V
- Bilge pump, 1100 GPH 12V automatic high-water (mid-ship)

- Bilge pumps, 1700 GPH 12V automatic (aft) 2
- Bilge storage, finished (aft)
- Blower, 12V
- Fire suppression system, automatic with manual override
- Insulated & gel-coated enclosure
- Sump box with automatic pump (mid-ship) for shower
- Vents, integral

#### FUEL SYSTEM

- Evaporative emissions fuel system
- Fuel lines, USCG compliant
- Fuel tank with anti-siphon valve
  - & electric sending unit

#### UNDERWATER GEAR

- Propellers, stainless steel
- Variable Running Surface (trim tabs)

#### WASTE SYSTEM

- Holding tank level indicator (main distribution panel)
- Holding tank with dockside pump-out, 25 gal

#### WATER SYSTEM

- Bow washdown
- Freshwater spigot
- Water heater, 6 gal
- Water inlet, dockside
- Water pressure system with 12V pump & filtration
- Water tank, 46 gal

# OPTIONS & ACCESSORIES

### PROPULSION

- Twin Mercury<sup>®</sup> 600 Verado<sup>®</sup> 7.6L V12 Outboards with Joystick Piloting (T-600 hp / 447 kW) – black or white
- Triple Mercury<sup>®</sup> 300 Verado<sup>®</sup> Outboards with Joystick Piloting (Tri-300 hp / 224 kW)
   – white

### BOW & COCKPIT

- Filler cushion (bow)
- Filler cushions (cockpit 2)
- starboard teak table required
- Flooring, Infinity Luxury Woven Vinyl<sup>™</sup> (snap-in)
- Flooring, SeaDek<sup>®</sup>
- Kenyon grill (wet bar)
- Pullout sprayer (transom)
- Refrigerator, dual-voltage (wet bar)
- Table, teak (bow)
- Table, teak (starboard cockpit)
- TV, smart 32" (cockpit)

### HULL & DECK

- Air compressor for water toys with dedicated storage
- Anchor, stainless steel
- Coupe enclosure (adds 100 lb / 45.36 kg)
- Curtains (aft) with tonneau cover & canvas storage bag
- Windows, full (port & starboard) with electric opening vents
- Fender clips, quick connect (4)
- Flagpole with base & U.S. flag

- Swim platform flooring, SeaDek® (glue-down)
- Windlass with chain & galvanized anchor
- Windshield defroster (required with coupe enclosure)

### TOPS & CANVAS

- Hardtop, fiberglass with forward glass & pop-up vent, aft glass, & opening panoramic skylight
- Sunshade, automated extended SureShade® for fiberglass hardtop (aft)
- Sunshade, manual with poles (bow seating)

### CABIN

- Interior materials: Arbor Package
- Portlights, opening (mid-berth)

### TECHNICAL

#### ELECTRICAL

- Electrical system, 220V 50Hz
- Inverter, 12V

#### ELECTRONICS

- 1st Mate<sup>™</sup> Marine Safety & Security System
- Glomex TV antenna
- Seakeeper<sup>®</sup> 3 gyroscopic stabilizer
- Simrad<sup>®</sup> HALO24 radar
  SiriusXM<sup>®</sup> Marine Weather satellite receiver
- Strusson<sup>®</sup> Marine weather satellite receiver & antenna (North America only; subscription required)
- SiriusXM<sup>®</sup> satellite receiver (North America only; subscription required)
- TV, smart 32" (mid-berth)

#### FUSION<sup>®</sup> PREMIER AUDIO SYSTEM UPGRADE

- Apollo™ RA770 AM/FM stereo (helm)
  - Apollo<sup>™</sup> Series amplifier, 8-channel (2400W)
  - Apollo<sup>™</sup> Series monoblock amplifier for subwoofer (2000W)
  - Bluetooth<sup>™</sup>
  - Digital Signal Processing (DSP)
  - ERX400 remote units (bow & transom) 2
  - Signature Series speakers (7") 3 pairs
  - Signature Series subwoofer (12")
  - Signature Series tweeters 1 pair
- Wi-Fi audio streaming with Apple AirPlay<sup>®</sup> 2
- Apollo™ SRX400 AM/FM stereo (salon/ V-berth)
- Bluetooth<sup>™</sup>
- Digital Signal Processing (DSP)
- Signature Series speakers (6.5") 1 pair
- + Wi-Fi audio streaming with Apple AirPlay  $^{\rm \tiny B}$  2
- Panel-Stereo, all-in-one AM/FM with Bluetooth™ (mid-berth)

#### HELM

HS40 wireless handset for Simrad<sup>®</sup> RS100 VHF radio

#### LIGHTING

- Key fob controller for battery switches & courtesy lighting
- LED RGB-W color-changing & white accent lighting package
- Lighting for bow, cockpit, hardtop & hull side vents
- Underwater thru-hull (4 lights)
- Lights, docking
- Spotlight, remote controlled

### MECHANICAL

#### UNDERWATER GEAR

- Dynamic Running Surface<sup>™</sup> (trim tabs that automatically optimize running attitude & trim, delivering stability & performance)
- Propellers, high-altitude

#### WASTE SYSTEM

- Gray water system
- Macerator with seacock interlock system
- VacuFlush<sup>®</sup> head with direct overboard discharge (international only)

#### WATER SYSTEM

• Shower, hot & cold (transom)

### INTERNATIONAL SYSTEMS

• CE certification

Some features and options may not be available when a boat is built for regions outside North America and/or has CE certification. Boats ordered with 220V 50Hz electrical systems will have the appropriate appliances in the corresponding voltage.

### LAYOUTS



DECK / COCKPIT







**CABIN** Sleeper configuration











# AT SEA RAY, WE BELIEVE THAT RICHER MOMENTS ON THE WATER LEAD TO A RICHER LIFE. THAT'S WHY EVERYTHING WE DO IS DESIGNED TO MAKE EACH MOMENT EXCEPTIONAL.

06212022

© 2022 Sea Ray Boats | 800 South Gay Street, Suite 1500, Knoxville, TN 37929 | searay.com

Features, options and specifications are subject to change and may vary for different model years. Some accessories may not be available (a) as standard features or upgradeable options, or (b) when a boat is built for regions outside of North America and/or has CE certification. Confirm specifications and availability of features and options with an authorized Sea Ray dealer.

